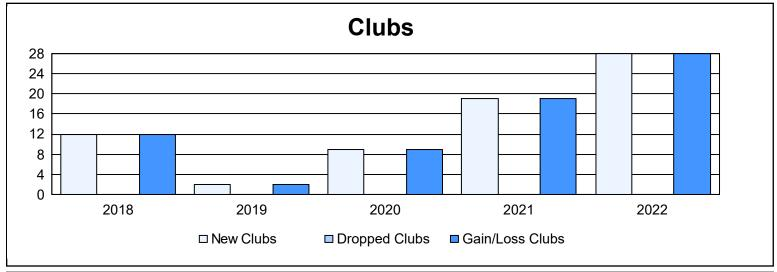
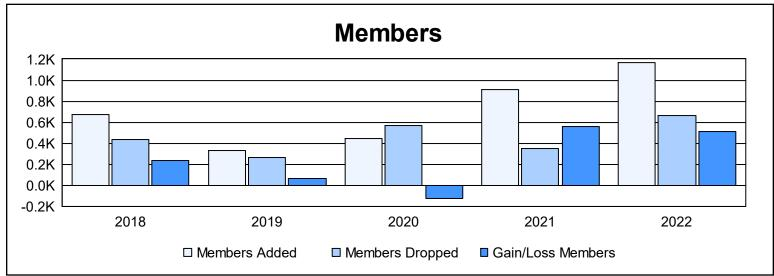
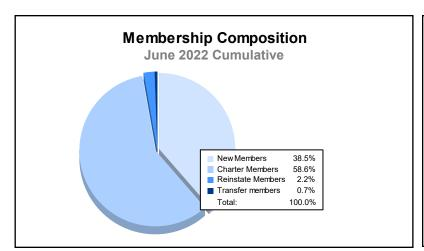
District 325 F

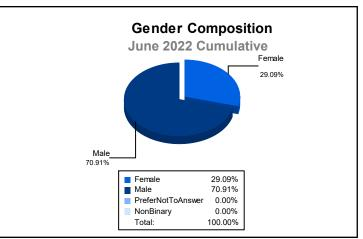
As of June 2022 Cumulative

Year	New Clubs	Dropped Clubs	Gain/ Loss Clubs	New Members	Charter Members	Reinstate Members	Transfer Members	Total Member Added	Total Members Dropped	Gain/ Loss Members
2017-2018	12	0	12	293	325	32	21	671	433	238
2018-2019	2	0	2	228	81	18	8	335	267	68
2019-2020	9	0	9	171	262	16	0	449	570	-121
2020-2021	19	0	19	430	449	30	2	911	348	563
2021-2022	28	0	28	450	685	26	8	1,169	660	509
Average	14	0	14	314	360	24	8	707	456	251









MBR0065 Page 2 of 2 6/8/2023 7:58:28AM